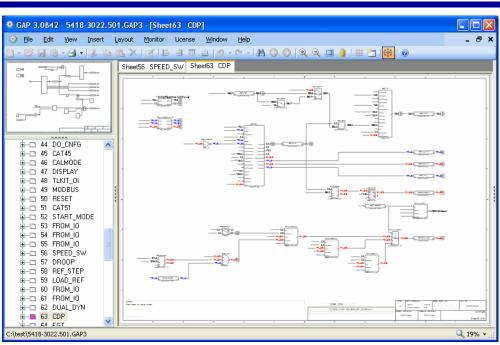
Released



Monitor GAP™



Description

Monitor GAP[™] is a licensed software service tool that allows service personnel to view and edit runtime values for GAP (Graphical Application Program) generated application software. GAP software is Woodward's pictures-to-code programming tool. This programming system uses libraries of control objects that are connected together in a graphical format. The final control design is displayed as a group of interconnected blocks that represent the functionality of the code running in the control hardware.

Monitor GAP works in parallel with the GAP graphical display and superimposes runtime values on that display. In addition, Monitor GAP can edit variables that have been previously declared as 'tunable' in the original GAP design.

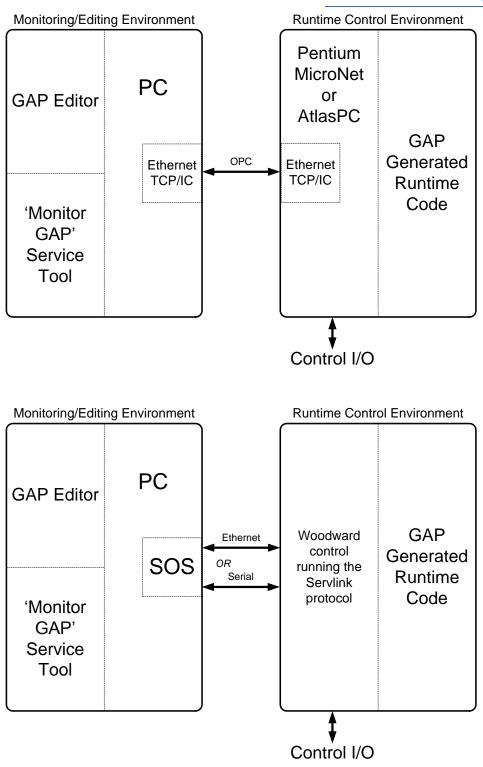
The GAP editor includes Monitor GAP within its core structure. As such, Monitor GAP software can be activated by authorizing the Monitor license on an existing GAP editor installation.

Monitor GAP runs on a PC and accesses runtime values from an OPC communications server. Some Woodward controls provide an OPC server directly to a TCP/IP network. Most controls communicate over a serial or Ethernet cable with the SOS Servlink OPC Server program that provides the OPC interface on a PC. Data is collected in real time so that the values displayed by Monitor GAP are always current.

Monitor GAP includes Woodward's Control Assistant software package for additional servicing capability. This package displays values in a tabular (rather than graphical) format and allows monitoring/tuning of variables, management of configuration and setpoints, and loading of new GAP-generated application software. With a separately purchased Control Assistant license, application values can be viewed live in a strip-chart window. See product specification 03201 for additional information on Control Assistant.

- Powerful troubleshooting tool for GAPprogrammed controls
- Easy to use graphical format
- Monitor / Tune
 variables
- Boolean, real, integer, string, timer values
- Integrated with Woodward's Control Assistant program which provides tabular display and optionally live value trending
- Can be used with Woodward's NetSim[™] Control Simulator or with a live control

Released



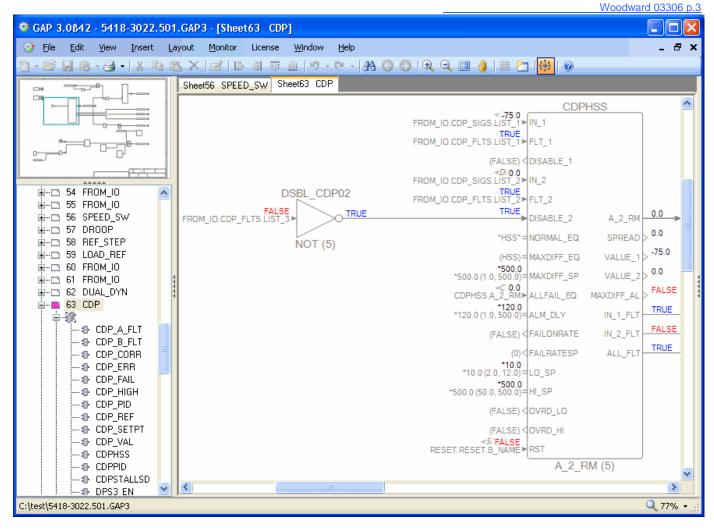
Applications

Monitor GAP[™] can be used with any Woodward control that supports the Woodward Servlink protocol. It may also be configured to communicate with Woodward's NetSim control simulation program. Contact your Woodward representative for more information.

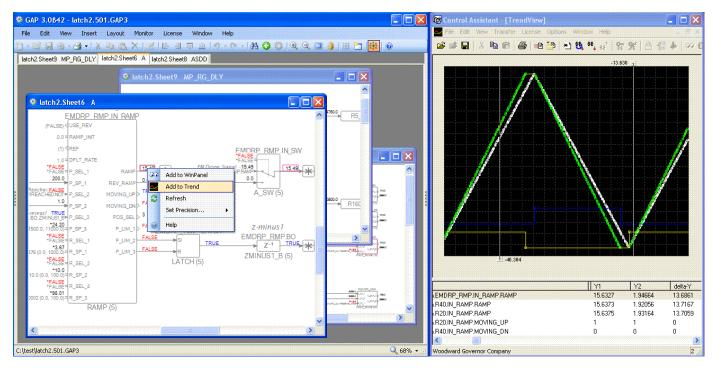
Generally, service personnel use Monitor GAP for troubleshooting during initial commissioning or subsequent system modifications. The tool allows the user to see graphically the progression of value changes as they 'ripple through' the control design. Correct performance responses are easily verified, and abnormalities are made apparent by examination of appropriate control blocks.

OR

Released



Monitor GAP Display



Monitor GAP with Control Assistant TrendView (separate license required)

Specifications

Minimum PC requirements include:

- Windows® XP, Vista, 7, 8, 10
- The .NET 4 Client Framework

The use of a system that does not meet minimum requirements will in most cases result in degraded performance.

Installation

- 1. The free installation software may be downloaded directly from the Woodward website (www.woodward.com/software.aspx). Enter "GAP Editor/Monitor" into the search box in the middle of the page.
- 2. Run the installation program on the PC on which you want to install Monitor GAP.
- 3. Contact your local Woodward representative to obtain a license that will authorize the Monitor GAP software. **Note**: The Monitor GAP license is independent of the license for the GAP Editor/Coder.
- 4. From the same website, follow the instructions for Software Authorization.

Note: The Internet download and license request from the Woodward website may be performed on any computer, but the installation and license activation must be performed on the target computer.

Running Monitor GAP

Prior to running Monitor GAP, the user must have already installed a copy of the GAP application software.

The default installation location can be found by clicking the "Start" button on the main toolbar and then clicking the "All Programs" menu item. Look for an icon called "GAP3 Editor" in the Woodward/GAP3 folder to begin operation.

When connected to a control and running Monitor GAP, the GAP Editor functions are disabled. Monitor GAP always runs in read-only mode regardless of whether the Editor/Coder license has been activated or not.

WOODWARD

PO Box 1519, Fort Collins CO 80522-1519, USA 1041 Woodward Way, Fort Collins CO 80524, USA Phone +1 (970) 482-5811 Email and Website—www.woodward.com

Woodward has company-owned plants, subsidiaries, and branches, as well as authorized distributors and other authorized service and sales facilities throughout the world. Complete address / phone / fax / email information for all locations is available on our website.

This document is distributed for informational purposes only. It is not to be construed as creating or becoming part of any Woodward contractual or warranty obligation unless expressly stated in a written sales contract.

Copyright © Woodward, Inc. 2003-2018, All Rights Reserved

